


CAPACITY TO THE MAX (x852")

ARROW MACHINE WORKS

SPECIALIZING IN LONG SHAFTING
OVER 50 YEARS OF PRECISION MACHINING

PRECISION MACHINING FACILITY

Your Machining Challenge. Our Opportunity.



ARROW
MACHINE WORKS

SPECIALIZING IN LONG SHAFTING

OVER 50 YEARS OF PRECISION MACHINING

PRECISION MACHINING FOR
EVERY INDUSTRY

**ARROW MACHINE WORKS PROVIDES A HIGH LEVEL OF PROFESSIONALISM
& CAN MEET ANY REQUIREMENTS.**

**WHETHER YOUR ORDER
IS A LARGE OR SHORT RUN,
OUR EFFICIENCY ALLOWS
US TO BE COMPETITIVE
REGARDLESS OF
ORDER SIZE.**

**NATION-WIDE
SERVICE.**



**FAMILY OWNED &
OPERATED SINCE 1967**



ARROW
MACHINE WORKS

SPECIALIZING IN LONG SHAFTING

OVER 50 YEARS OF PRECISION MACHINING

**STATE OF THE ART
MACHINING
FACILITY**

SERVICES

- **CNC TURNING CENTER (38" x 240" BC)**
 - **LARGE CAPACITY CNC PLANER MILL (x852)**
 - **CNC 4 AXIS MILLING**
 - **DEEP GUN DRILLING**
 - **LONG CYLINDRICAL GRINDING (UP TO 240")**
 - **INTERNAL KEYWAY SERVICES (UP TO 42" LONG)**
 - **ID GRINDING**
 - **35 TON CRANE**
-
- **SHORT RUNS, LONG RUNS**
 - **CUTTING EDGE CAD/CAM SOFTWARE**
 - **RAW MATERIALS IN STOCK**
 - **INSPECTION DEPARTMENT**
 - **STRAIGHTENING**
 - **QUALITY ASSURANCE**
 - **COMPETITIVE PRICING**
- 

ARROW
MACHINE WORKS

SPECIALIZING IN LONG SHAFTING

OVER 50 YEARS OF PRECISION MACHINING

SPECIALIZING IN LARGE CAPACITY MACHINING

MACHINES & CAPACITY

JUST A FEW OF OUR MACHINES

CNC PLANER MILL (x852")
INGERSOLL CNC PLANER MILL

**LARGE CAPACITY
CNC LATHE (38" x 240")**
TOOLMAX TUR 930

**LARGE CAPACITY
CYLINDRICAL GRINDER (38" x 240")**
CHURCHILL

**LARGE CYLINDRICAL GRINDER
(14" x 110")**
NORTON

ID GRINDING (17" x 10")
HEALD MODEL 271

SLOTTER (42" STROKE)
ROCKFORD

CNC LATHE (24" x 42")
T525

CNC LATHE (21" x 75") HYBRID
TOOLMEX TUG 56

LATHE (22" x 90")
SAIMP

NEW 2015 CNC LATHE (29.5" x 52")
HYUNDIA L300

CNC LATHE (16" x 30")
TAKISAWA TW30

CNC MILL (60x, 32y, 33z)
FEMCO FV60

CNC MILL (49x, 24y, 30z (4 axis b))
ALLOWS FOR FULL 4 AXIS
FEMCO FV50

ARROW
MACHINE WORKS

SPECIALIZING IN LONG SHAFTING

OVER 50 YEARS OF PRECISION MACHINING

PROFESSIONAL SERVICE & EXPERT TECHNICIANS

PRECISION .0001

ARROW MACHINE WORKS PROVIDES PROFESSIONAL SERVICE, FROM THE INITIAL DESIGN TO FINISHED PRODUCT USING THE LATEST CAD/CAM SOFTWARE.

OUR TEAM WILL MACHINE YOUR PART WITH PRECISION & MEET CLOSE TOLERANCES.

LOCATED IN PORTLAND, OREGON, OUR CUTTING EDGE MACHINING FACILITY HAS THE CNC MACHINERY TO HANDLE YOUR MOST DIFFICULT MACHINING CHALLENGES.

OUR EXPERTISE ALLOWS US TO BE EFFICIENT REGARDLESS OF RUN SIZE.



SPECIALIZING IN
LONG SHAFTING SINCE 1967

**YOUR MACHINING CHALLENGE...
OUR OPPORTUNITY.**



INDUSTRIES WE SERVICE

GAS



NUCLEAR



ENERGY



PETRO CHEMICAL



PAPER

ARROW
MACHINE WORKS

SPECIALIZING IN LONG SHAFTING

OVER 50 YEARS OF PRECISION MACHINING

FEATURING...
CM4 > LARGE CAPACITY INGERSOLL CNC
PLANER MILL (x 852")

SPECIALIZING IN LARGE CAPACITY
MACHINING





TABLE: 34' LONG
TRAVEL: 71' LONG (x 852")
WIDTH: 10' WIDE (y 120")
UNDER RAIL: 10' (z 100")

CRANE: 35 TON CAPACITY



COST EFFECTIVE REPAIR



ARROW ELECTRO-PLATING PROVIDES A REPAIR SERVICE WILL SAVE YOU TIME & MONEY.

RESTORE A PART TO LIKE-NEW CONDITION WITH A STRONGER BASE METAL THAN BEFORE & CUT DOWN-TIME.

SELECTIVE “BRUSH” PLATING CAN BE USED TO REPAIR MIS-MACHINING, MIS-ALIGNMENT, WEAR, SCORING, FRETTING, CORROSION & OTHER DAMAGE. ARROW ELECTRO-PLATING CAN EFFECTIVELY REPAIR ANY TYPE OF DAMAGE THAT DOES NOT RESULT IN STRUCTURAL WEAKENING.

MEETS NUMEROUS FEDERAL, MILITARY & INDUSTRY STANDARDS. APPROVED AS A MEANS OF PERMANENT REPAIR.

**FOR DETAILS / QUOTE CONTACT:
ALEK DRAKOS, VP
(503) 707-1734 / Alek@ArrowElectroPlating.com**

**VISIT THE WEB:
ArrowElectroPlating.com**





ARROW
MACHINE WORKS

SPECIALIZING IN LONG SHAFTING

OVER 50 YEARS OF PRECISION MACHINING

COST EFFECTIVE **SOLUTIONS**

ARROW MACHINE WORKS HIGH LEVEL OF EXPERTISE & EFFICIENCY ALLOW US TO PROVIDE COST EFFECTIVE SOLUTIONS.

OUR 40,000 SQUARE FOOT FACILITY HAS THE LATEST CNC & CONVENTIONAL EQUIPMENT FOR YOUR NEXT PROJECT.

INCLUDING A LARGE CAPACITY CNC PLANER MILL (x852") WITH A 35 TON CRANE CAPACITY.

WE CAN MACHINE SMALL COMPONENTS TO VERY LARGE COMPLEX PROJECTS.

WE MAINTAIN A HIGH LEVEL OF QUALITY ASSURANCE BY MONITORING PROJECTS THROUGH ALL STAGES OF PRODUCTION (INITIAL DESIGN TO DELIVERY).

ARROW
MACHINE WORKS

SPECIALIZING IN LONG SHAFTING

OVER 50 YEARS OF PRECISION MACHINING

**YOUR MACHINING
CHALLENGE...**

**OUR
OPPORTUNITY.**

CAPACITY TO THE MAX (x852")



ARROW MACHINE WORKS

CONTACT



IF YOU WOULD LIKE A PROJECT ANALYSIS OR FACILITY TOUR, MAKE CONTACT.

TONY DRAKOS, OWNER / PRESIDENT (503) 890-8594

QUOTES, SALES & ENGINEERING

ALEK DRAKOS, VP
(503) 707-1734 / Alek@ArrowMachineWorks.com

QUOTES, SALES & ACCOUNTS RECEIVABLE / PAYABLE

DIMITRA MILLER, VP OFFICE MGMT
(503) 201-4480 / Dimitra@ArrowMachineWorks.com

PURCHASING & SAFETY CONCERNS

GEORGE DRAKOS, VP
(503) 307-7933 / George@ArrowMachineWorks.com

QUALITY CONCERNS, NON-CONFORMING PARTS & CORRECTIVE ACTIONS

JAKE HAMMON
(503) 729-0603 / QualityAssurance@ArrowMachineWorks.com

ORDER STATUS, EXPEDITING & SCHEDULING

JORDAN WOODS
(503) 679-2289 / scheduling@arrowmachineworks.com

SHIPPING, RECEIVING & SUBCONTRACTING

JOSH VIBBARD
(503) 830-6780 / Ship-Recv@ArrowMachineWorks.com

NEW PURCHASE ORDERS

Purchasing@ArrowMachineWorks.com

EMPLOYMENT

Purchasing@ArrowMachineWorks.com



VISIT THE WEB:

ArrowMachineWorks.com



LOCATED IN PORTLAND, OREGON

ARROW MACHINE WORKS
2340 NW 29th AVENUE
PORTLAND, OREGON 97210

